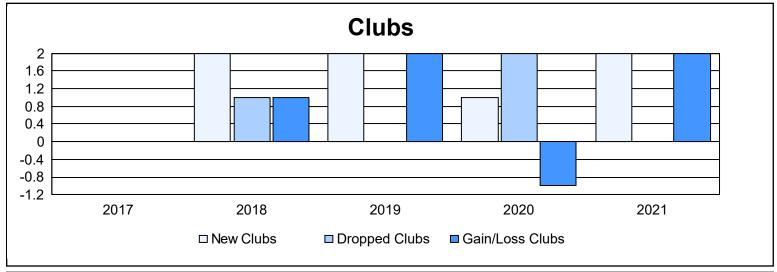
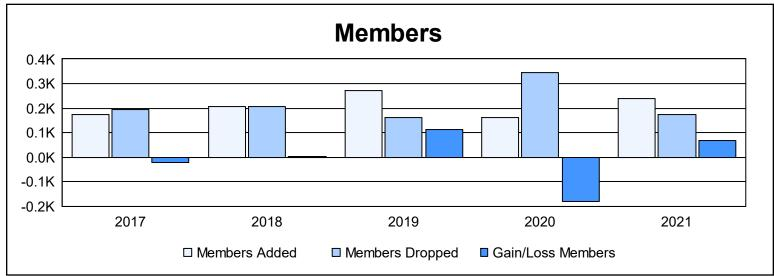
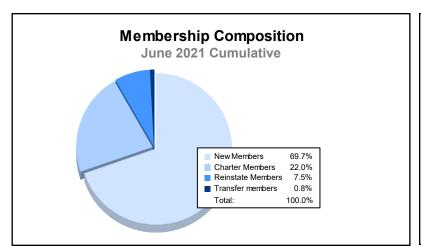
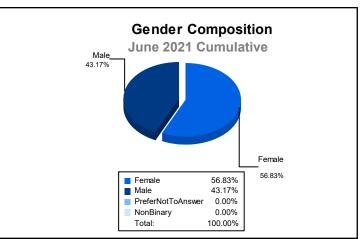
District 310 A1 As of June 2021 Cumulative

Year	New Clubs	Dropped Clubs	Gain/ Loss Clubs	New Members	Charter Members	Reinstate Members	Transfer Members	Total Member Added	Total Members Dropped	Gain/ Loss Members
2016-2017	0	0	0	145	8	14	6	173	195	-22
2017-2018	2	1	1	122	74	4	7	207	206	1
2018-2019	2	0	2	197	62	5	7	271	160	111
2019-2020	1	2	-1	83	28	42	9	162	343	-181
2020-2021	2	0	2	168	53	18	2	241	175	66
Average	1	1	1	143	45	17	6	211	216	-5









MBR0065 Page 2 of 2 8/17/2021 9:41:36AM